

Features & Benefits


- Deep penetrating
- "Wet" wood friendly
- Repels water
- Trans-Oxide Dye Colorants
- Mold and Algae resistant
- UV Absorber
- Long Term Protection

Ordering Information

- 6 Quarts per case
- 4 Gallons per case5 Gallon containers
- Please see last page for color information.








Directions

- Aggressively pressure wash surfaces with fence and deck cleaner
- Surfaces must be clean and free of standing water.
- Apply with brush, roller or "pump-up" style sprayer.
- Remove any stain that does not penetrate with in 5-10 minutes.
- ♦ Do not apply below 50 °F.
- Allow 24 hour cure prior to service.
- ♦ Dry to touch 1 hour, dry 3 hours @ 75°F







Frequently asked questions

Can I apply it over old stain?

Yes. IN-WOOD must be able to penetrate the surface. Ask your dealer about deck and fence cleaners.


Can I apply a second coat?

No. Once IN-WOOD has dried it will not allow a second coat to penetrate. You can apply more IN-WOOD to heavily weathered areas during your first coat. All IN-WOOD must penetrate the wood surface. Do not allow IN-WOOD to sit and pool.









Frequently asked questions

Are the other colors available?

No. The specialized dye colorant system used in IN-WOOD is limited to the 5 colors offered.

How long should it last?

While each application is different, IN-WOOD usual lasts between 3 and 5 years on decks. Figure between 5 and 7 years on fences. Regular maintenance on decks can extend the time between restaining. "Touch up those heavy traffic areas on your deck with a brush full of IN-WOOD in the spring. Makes it look great and protects the wood in the heavy traffic areas"












 For best results, clean deck thoroughly with a good deck cleaning solution.

Stir IN-WOOD thoroughly with an upward motion from bottom of container prior to application, as well as periodically during use.

IN-WOOD is recommended for use on bare wood that has not been previously treated with paint or heavy body stain.



 Ideal penetration occours at temperatures between 45 and 75° f.

Avoid application in direct sunlight or during periods of very high temperatures as IN-WOOD may dry to quickly and not be thoroughly absorbed by the wood.




 Apply IN-WOOD with a brush, roller, or sprayer working lengthwise. Stain only as many deck boards at a time as you can comfortably reach to maintain consistency

Note: If applied with a sprayer, apply a single coat to the point of saturation, then brush or back-roll to work the stain into the wood and remove any excess material.







Color	Quarts	Gallons	5 Gallon
Cedar	IW-CE-04	IW-CE-01	IW-CE-05
Maple	IW-MP-04	IW-MP-01	IW-MP-05
Natural	IW-NA-04	IW-NA-01	IW-NA-05
Pecan	IW-PE-04	IW-PE-01	IW-PE-05
Sierra	IW-SI-04	IW-SI-01	IW-SI-05





